#### **Pneumatic Power Motors**

Durability. Dependability. Industry leading technology.



# **Typical End-Users**



- · Foundries
- · Paper Mills
- Machine Manufacturers
- · Power Plants
- Back-Up Units (for electric motors)
- · OEM


# **Applications**

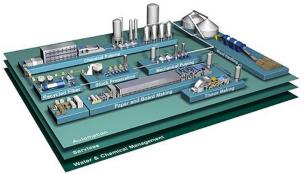






OEM Pipeline Installation





Paper Mills



# 3 Types of Power





ered


Rotary Vane

Axial Piston

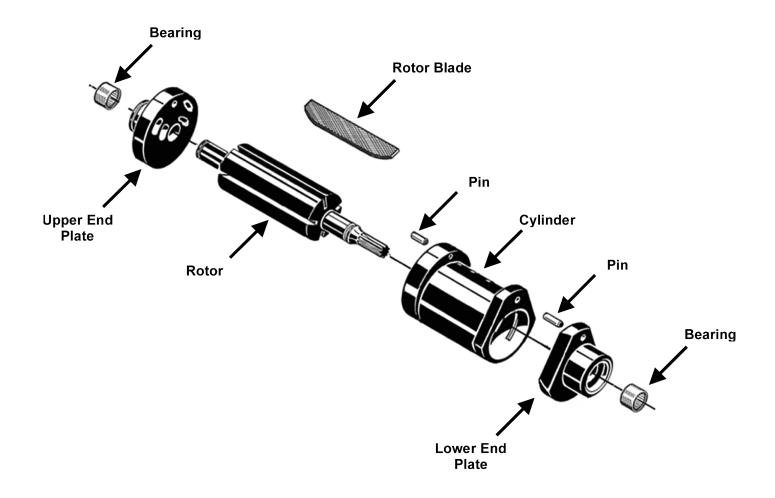


Radial Piston












Most common pneumatic power motor type

 High speed units that deliver a high ratio of power to weight

· Available as single-directional or reversible

 Single-directional motors can be in clockwise or counter-clockwise rotation configuration








 Cleco is the exclusive brand of Axial Piston Motors

 Despite their relatively small size, Axial Piston motors develop high speed & power

 High torque is an inherent characteristic of the Axial Piston motor making them especially desirable for applications involving heavy starting loads



#### Motors







The Radial Piston air motor is very similar to an early vintage radial piston aircraft engine, except that it is powered by air instead of fuel

 Radial piston motors are available in four, five or six cylinders

 Output torque is developed by pressure on the piston within each cylinder

#### Air or Electric



#### Motors

Characteristic	Air Motors	<b>Electric Motors</b>
Size & Weight	Relative light and compact, especially in smaller sizes	Generally heaviest & most bulky
Operating Safety	Explosion proof	Explosion proof housing available at extra costs.
Reversibility	Easily reversed	Reversing limited by inertia and heat build-up
Maintenance Safety	Safe for general maintenance personnel	Shock hazard; maintained by special craftsmen
Temperaturue Limits	To121°C; Intermittent use; motor runs below ambient	

## Sizing the Motor - A



#### e of Thumb!



Choose a motor size that will produce the required torque & horsepower using about 2/3 of the available air line pressure








#### Two types:

- Large (MR Series 1,0 to 7,5 hp)
- Small to Medium (Various series 0,3 to 2,3 hp)

 All motors feature durable construction with precision heavy duty bearings throughout & multiple blade rotors for smooth power

 Wide range of speeds and torque as well as a choice of foot, face or flange mounting





0,6HP to 2,7HP Range 4 Sizes (A2, B4, A6 & A8)



 These small lightweight Cleco motors are ideal for installation in close quarters

Long life with minimum maintenance

 Generous size spindle bearings permit overhung weight on spindle with no external support

High torque is an inherent characteristic of



· Ideal for start-stop operations

 Not recommended to be operated at speeds greater than 75% of free speeds

 Enclosed type construction allows operation in corrosive or dusty environments

· Performs in high temperature environments



Motors





1,5 HP to 15 HP Range 6 Sizes (MA2, MA3, MB, ME, MK & MM)



· Heavy duty construction make these motors suitable for continuous operation

 The counter-balanced crankshaft is supported by anti-friction bearings

 A slinger distributes oil to all moving parts of the motor



Radial Piston motors should be operated under load & in a horizontal position

 It is not recommended that these motors be operated at speeds greater than 75% of free speed

 These motors perform in high temperature areas up to 93 °C

# Selecting the right



#### Mountable Power Motors

#### Choose the right Air Motor to fit your application

Apex Tool Group's air motors are engine Cleco air motors cover a wide range of advantageous: powering air driven mach rotating a turntable, mixing paint, poweri source for mechanical hands or universe

Mountable Power Motors

Cleco

#### Rotary Vane Air Motors

Apex Tool Group offers two types of rots series (1.0 to 7.5 hp) with spring loaded I to 2.3 hp). All motors feature durable cor bearings throughout, and multiple blade wide range of speeds and torques as w mounting. These motors require air line I Mount the lubricator as close to the mot satisfactorily in high temperature areas u

#### Axial Piston

These small, lightweight Cleco motors as The rugged construction and precision r long life with minimum maintenance. Ger overhung weight on spindle with no exte

High torque is an inherent characteristic especially desirable for applications involof power impulses in axial piston air mot power in either direction of rotation. Thes load and horizontally. Axial piston motors is not recommended that they be oneral speed. Their enclosed type construction atmospheres. These motors perform sat 200° (93° C). Grease fittings are provide air lines be equipped with filters and lubr the motor as possible.

#### Radial Piston

Heaw-duty construction make these mo The counterbalanced crankshaft is supp. distributes oil to all moving parts of the n accessible.

High torque is an inherent characteristic especially desirable for applications involof power impulses in radial piston air mo in either direction of rotation. At least two These motors should be operated under recommended that they be operated at

These motors perform satisfactorily in hig C). It is recommended that air lines be e lubricator as close to the motor as possi

#### Air Motor Selection

To assist in the selection of an air motor, we need any two of the following three items of information:

- 1. Horsepower required.
- 2. Speed (RPM) required against load.
- 3. Work load expressed in foot pounds or inch pounds of dynamic torque (moving torque load)

As air motors are dependent upon input air pressure for performance, these factors must also be considered:

- Air pressure (psig or bars) at motor location.
- 2. Pipe size of air supply system to assure adequate volume (cfm or m3/min) so as to minimize line loss (air pressure drop during motor operation).
- 3. Plant air system pressure may vary during the day due to use by other equipment; therefore, base the selection of the air motor on the lowest psig or bars that can be expected. Then, by using a pressure regulator in the line at the motor, a uniform air supply

In applications of intermittent short service, Cleco air motors can be operated over the complete range indicated for each without harm or significant wear. In applications involving sustained continuous operation for long periods, however, some guidelines are suggested. Do not operate piston and MR motors at more than 75% of free speed. Consult the factory for applications requiring continuous operation of rotary vane motors at maximum HP or for any applications requiring vertical operation of these motors. Review service manuals carefully.

For two known and one unknown, the following formulas can be used:

Pt. lbs. Torque = 1000 X HP 0.19 X RPM

Horsepower (HP) = 0.19 x Torque (ft. lbs.) X RPM

Speed (RPM)

1000 x HP 0.19 x Torque (ft. lbs.)

When working with Newton meters (Nm), substitute .0258 in place of 0.19 in the formula

Use the performance charts provided for each motor size and type for obtaining this same date procedure:

- Select operating pressure.
- 2. Select torque required from the left hand scale. 3. Extend that point position across chart until it intersects with torque performance curve of the
- selected pressure. Draw a vertical line from the above mentioned. intersection to the corresponding motor scale at the bottom of the chart to determine the operating
- speed at the required torque and psig pressure. 4. Extend the vertical line until it intersects the horsenower curve of selected operating pressure and read horsepower from the motor scale on the right side of the chart.

Torque and horsepower curves may be interpreted for approximate performance at other psi pressure.

Motor selection information & guides located in catalog & Technical Service Reps only a phone call away for assistance

### ApexToolGroup.com





Service literature, online catalogs & other information is always available on our website







### **Appendix**

#### Vision & Values



· Customers come first

Integrity in all we do

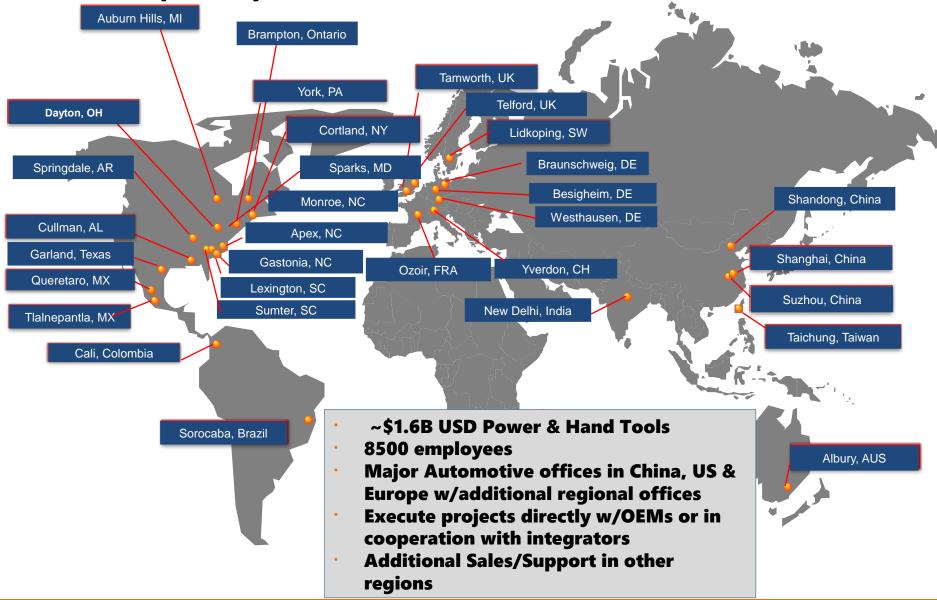
· Continuous improvement

Innovation for growth

# Company Overview



Durability. Dependability. Industry leading technology.



### **Company Overview**



- Apex Tool Group Management foundations in Danaher and Cooper Industries (2010)
- Industrial, commercial, and do-it-yourself customers
- Unparalleled selection of over 30 leading brands with over 100 years of tools experience: DGD, Cleco, Dotco, Apex, Recoules, Quackenbush and more
- Over \$1.6B in annual sales
- Over 8500 employees
- World's largest tools company

#### **Brands Portfolio**



















# **History of Apex Tool**



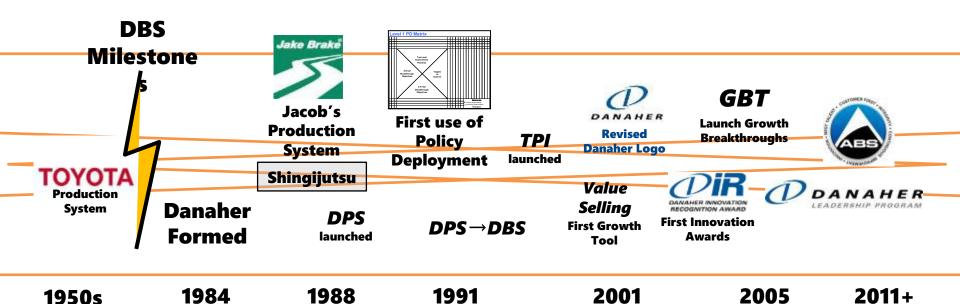
Standard Business Fools .
Group Business



**Lean**Manufacturing
+ Transactional

Lean + Growth

Growth + Lean + Leadership



# **History of Apex Tool**



The European Power fools headquarter in Westhaus ystemmes the development and production of the Cleco pulse tools series, the Cleco LiveWire- and the DGD series. Additionally, it is a sales and service center for the complete portfolio of the Power Tools sector.

The concentrated know-how at this site is complemented by the software development center for DGD- and Cleco tightening technology

## **History of Apex Tool**



With more than 50 years of experience in compresses yesternd electric tools and the thoroughness as well as know-how of technicians and engineers, the Apex Tool Group Competence Center has risen to a serious benchmark.

Our portfolio includes hand- and el solutions for torque measurement, drilling applications and ventilation as professional electronic tools.

